

Littleton Public Schools

Grades 9-12 Fall 2023





Summary

Topic Description	Results	Benchmark
Cultural Awareness and Action	64% 0 since last survey	
Drug, Alcohol & Tobacco Use (custom)	84% 1 since last survey	
Engagement	64%	
Health and wellness (custom)	73% 1 since last survey	
Mental health (custom)	73% •2 since last survey	
School Climate and Culture	75 %	
School Safety and Bullying	83%	
Sense of Belonging How much students feel that they are valued members of the school community.	75% 0 since last survey	



Supportive Relationships

How supported students feel through their relationships with friends, family, and adults at school.

83%

^2

since last survey









60th - 79th percentile compared to others nationally

Teacher-Student Relationships

How strong the social connection is between teachers and students within and beyond the classroom.

51%

^1

since last survey









Oth - 19th percentile compared to others nationally

3,039 responses



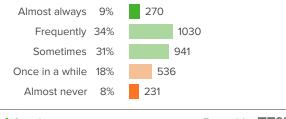


Cultural Awareness and Action



How did people respond?

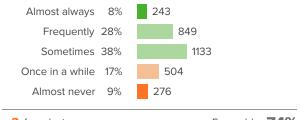
Q.1: How often do teachers encourage you to learn about people from different races, ethnicities, or cultures?



▲ 1 from last survey

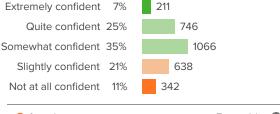
Favorable: 75%

Q.2: How often do you think about what someone of a different race, ethnicity, or culture experiences?



▼3 from last survey Favorable: **74%**

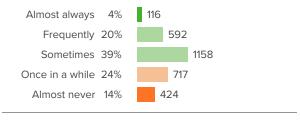
Q.3: How confident are you that students at your school can have honest conversations with each other about race?



2 from last survey

Favorable: **67%**

Q.4: At your school, how often are you encouraged to think more deeply about race-related topics?



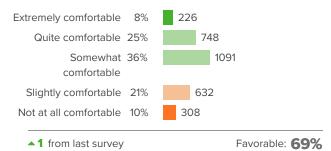
2 from last survey

Favorable: **62%**

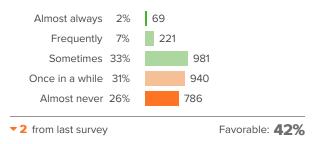




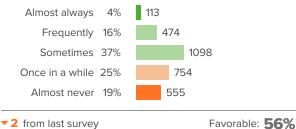
Q.5: How comfortable are you sharing your thoughts about race-related topics with other students at your school?



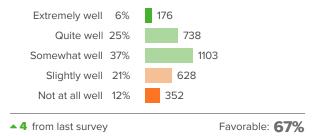
Q.6: How often do students at your school have important conversations about race, even when they might be uncomfortable?



Q.7: When there are major news events related to race, how often do adults at your school talk about them with students?



Q.8: How well does your school help students speak out against racism?





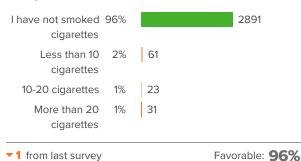


Drug, Alcohol & Tobacco Use (custom)



How did people respond?

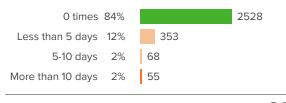
Q.1: During the past 30 days, how many cigarettes have you smoked?



Q.2: During the past 30 days, how many days have you used e-cigarettes or chewing tobacco?



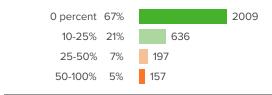
Q.3: During the past 30 days, how many days have you had at least one drink of alcohol?



▲1 from last survey

Favorable: **84%**

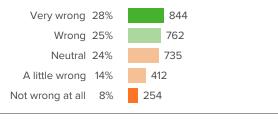
Q.4: What percentage of your friends drink alcohol on at least a weekly basis?



▲1 from last survey

Favorable: 88%

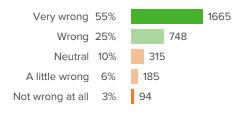
Q.5: How wrong do you think it is for someone your age to drink alcohol regularly (at least once or twice a month)?



▲ 2 from last survey

Favorable: **53%**

Q.6: How wrong do your parents or guardians feel it would be for you to drink alcohol regularly (at least once or twice a month)?



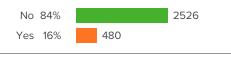
▲ 0 from last survey

Favorable: 80%





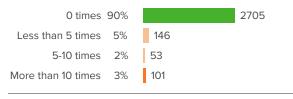
Q.7: Have you ever used marijuana (this includes smoking marijuana cigarettes, consuming edibles, and using vaporized forms of marijuana)?



▲ 2 from last survey

Favorable: 84%

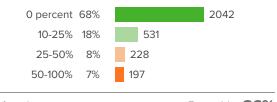
Q.8: During the past 30 days, how many times have you used marijuana?



▲ 1 from last survey

Favorable: 90%

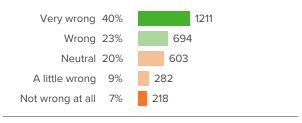
Q.9: What percentage of your friends use marijuana on at least a weekly basis?



2 from last survey

Favorable: 86%

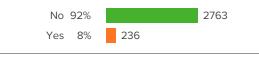
Q.10: How wrong do you think it is for someone your age to use marijuana?



▲ 6 from last survey

Favorable: 63%

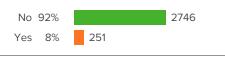
Q.11: During the past 12 months, has anyone offered, sold, or given you an illegal drug on school property?



▲ 0 from last survey

Favorable: 92%

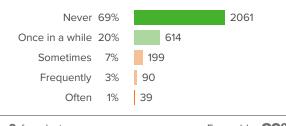
Q.12: Have you ever done anything while drunk or high that you later regretted?



▲ 2 from last survey

Favorable: 92%

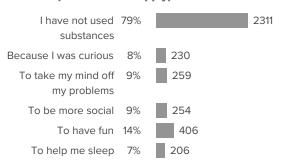
Q.13: How often do you see students driving or riding in a car or other vehicle while under the influence of drugs or alcohol?



▲ 0 from last survey

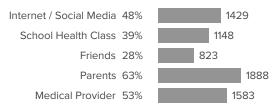
Favorable: **89%**

Q.14: If you used alcohol, marijuana or other drugs in the past 12 months, what are the reasons you used them? (Check all that apply)





Q.15: Where would you go for the best information about the risks of drugs and alcohol? (Check all that apply)







Engagement

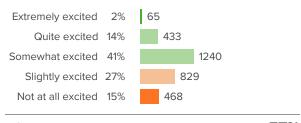
Your average

64%

3,039 responses

How did people respond?

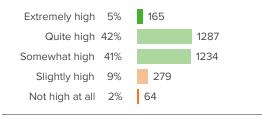
Q.1: How excited are you about going to your classes?



▲ 0 from last survey

Favorable: **57%**

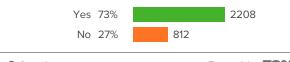
Q.2: Overall, how high are your teachers' expectations of you?



2 from last survey

Favorable: 89%

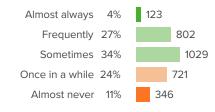
Q.3: I participate in school-related group activities - for example, sports, band, drama, clubs, or student government.



• 0 from last survey

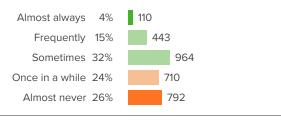
Favorable: 73%

Q.4: How often do you have opportunities to demonstrate your understanding in a way that's different from a test or quiz?



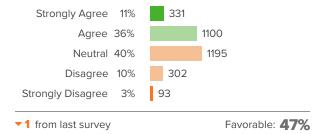
Favorable: 65%

Q.5: Have you had an opportunity to make a difference at your school about something that matters to you?



Favorable: 50%

Q.6: My school tries to involve all families in school activities.





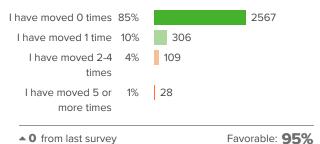


Health and wellness (custom)

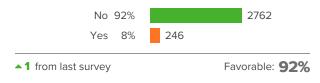


How did people respond?

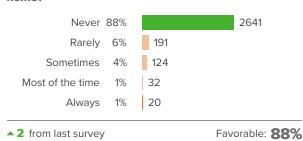
Q.1: During the past 12 months, how many times have you moved?



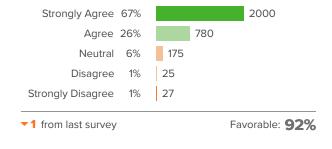
Q.2: During the past 12 months, have you or your family worried about a place to live?



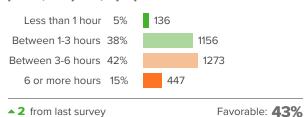
Q.3: During the past 30 days, how often did you go hungry because there was not enough food in your home?



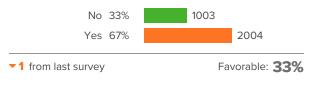
Q.4: My family expects me to attend school every day.



Q.5: During a typical day, how many hours do you spend on a media device for a purpose other than homework - for example, media devices such as a phone, computer, laptop/tablet?



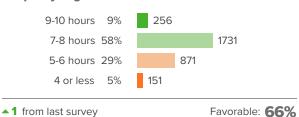
Q.6: I can use my phone, computer or other device without any rules by my parents/guardians. (Media devices such as phone, computer, laptop/tablet, gaming system)



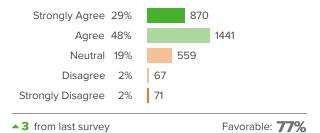




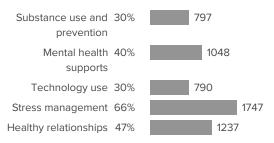
Q.7: On an average school night, how many hours of sleep do you get?



Q.8: I have the knowledge and resources to keep myself safe in relationships.



Q.9: I would like my school to help me learn more about the following (Check all that apply)





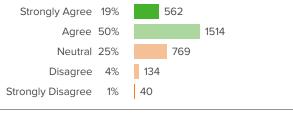


Mental health (custom)



How did people respond?

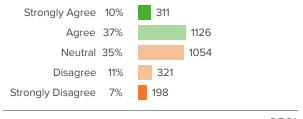
Q.1: I feel safe at my school.



▲ 0 from last survey

Favorable: 69%

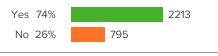
Q.2: I feel safe to express who I am at my school.



▼1 from last survey

Favorable: 48%

Q.3: I would tell an adult at school if I was worried about my safety.



▲ 5 from last survey

Favorable: 74%

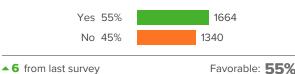
Q.4: I would tell an adult at school if I was worried about a friend's safety.



▲3 from last survey

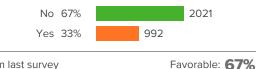
Favorable: 87%

Q.5: I would feel comfortable seeking help for my mental health at school.



Favorable: 55%

Q.6: During the past 12 months, did you ever feel so sad or hopeless, almost every day for two weeks or more in a row, that you stopped doing some usual activities?

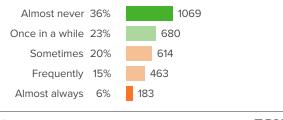


▲ 3 from last survey

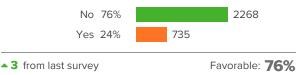




Q.7: During the last 12 months, how often does feeling sad, hopeless, worried or anxious prevent you from wanting to come to school?



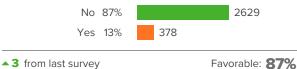
Q.8: During the past 12 months, have you been concerned enough about your weight or body image that you have engaged in self-destructive behaviors?



▲ 3 from last survey

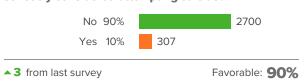
Favorable: 58%

Q.9: During the past 12 months, have you ever hurt or injured yourself on purpose (without meaning to end your life)?

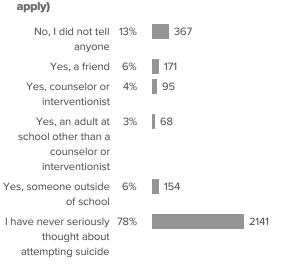


Favorable: 87%

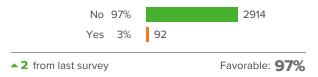
Q.10: During the past 12 months, have you ever seriously considered attempting suicide?



Q.11: During the past 12 months, if you have ever seriously thought about attempting suicide, did you tell anyone about these thoughts? (check all that



Q.12: During the past 12 months, have you ever attempted suicide?







School Climate and Culture

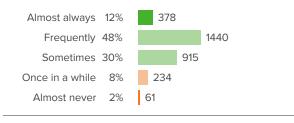
Your average

75%

3,039 responses

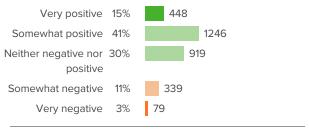
How did people respond?

Q.1: How often do your teachers seem excited to be teaching your classes?



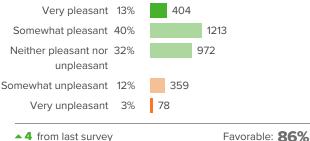
▲3 from last survey Favorable: 90%

Q.2: How positive or negative is the energy of the school?



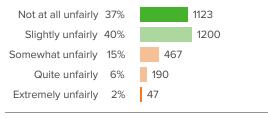
Favorable: 86% 3 from last survey

Q.3: How pleasant or unpleasant is the physical space at your school?



▲ 4 from last survey

Q.4: At your school, how unfairly do the adults treat the students?



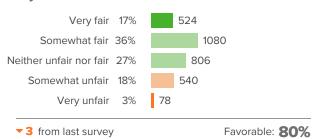
▲ 3 from last survey

Favorable: 77%

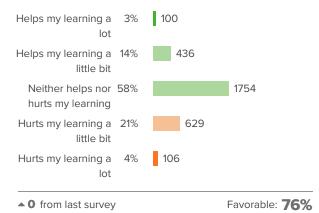




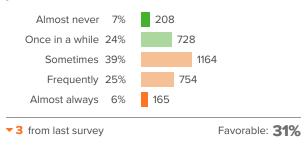
Q.5: How fair or unfair are the rules for the students at your school?



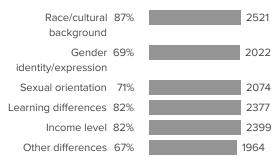
Q.6: At your school, how much does the behavior of other students hurt or help your learning?



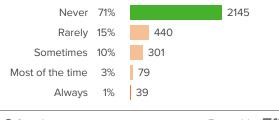
Q.7: How often are people disrespectful to others at your school?



Q.8: Students at my school are respected and valued regardless of (check all that apply):



Q.9: During the past 12 months, how often have you been treated differently at school because of your race or ethnicity?



▲ 0 from last survey

Favorable: 71%





School Safety and Bullying

Your average

83%

3,039 responses

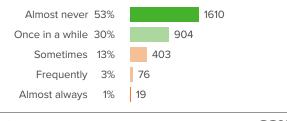
How did people respond?

Q.1: I know what to do in case of an emergency at my school.



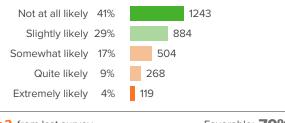
Favorable: 96%

Q.2: How often do students get into physical fights at your school?



▼4 from last survey Favorable: 83%

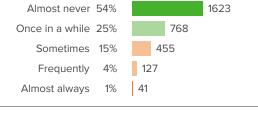
Q.3: How likely is it that someone from your school will bully you online?



3 from last survey

Favorable: 70%

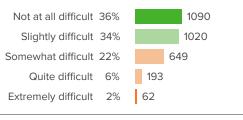
Q.4: How often do you worry about violence at your school?



▼1 from last survey

Favorable: 79%

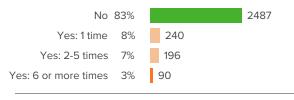
Q.5: If a student is bullied in school, how difficult is it for them to get help from an adult?



2 from last survey

Favorable: **70%**

Q.6: During the past 12 months, have you experienced cyberbullying - for example, has someone used the computer, the internet, a cell phone, or other device to do something mean or hurtful to you on purpose?



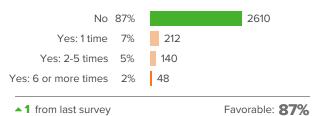
▲ 0 from last survey

Favorable: 83%

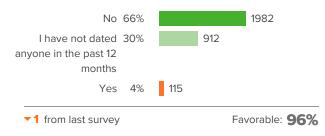




Q.7: During the past 12 months have other students threatened, harassed or hurt you one or more times on school property?



Q.8: During the past 12 months, have you been physically hurt on purpose by someone you were dating or going out with?





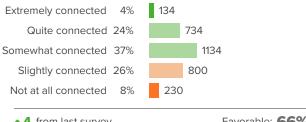


Sense of Belonging



How did people respond?

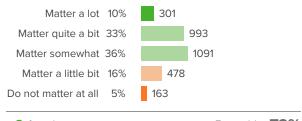
Q.1: How connected do you feel to the adults at your school?



▲ 4 from last survey

Favorable: 66%

Q.2: How much do you matter to others at this school?



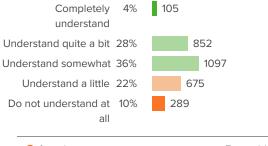
2 from last survey Favorable: 79%

Q.3: How much respect do students in your school show you?



you as a person?

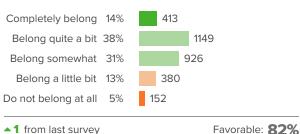
Q.4: How well do people at your school understand



2 from last survey

Favorable: 68%

Q.5: Overall, how much do you feel like you belong at your school?





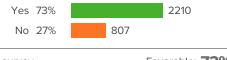


Supportive Relationships

Your average Change since last survey 3,039 responses

How did people respond?

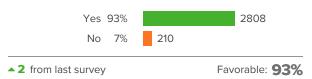
Q.1: Do you have a teacher or other adult from school who you can count on to help you, no matter what?



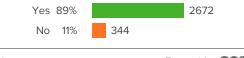
▲ 4 from last survey

Favorable: 73%

Q.2: Do you have a family member or other adult outside of school who you can count on to help you, no matter what?



Q.3: Do you have a friend from school who you can count on to help you, no matter what?



▲ 1 from last survey

Favorable: 89%

Q.4: Do you have a teacher or other adult from school who you can be completely yourself around?



▲ 3 from last survey

Favorable: 65%

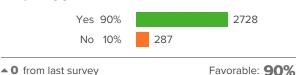
Q.5: Do you have a family member or other adult outside of school who you can be completely yourself around?



▲ 2 from last survey

Favorable: 89%

Q.6: Do you have a friend from school who you can be completely yourself around?



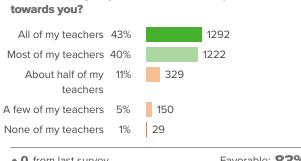




Teacher-Student Relationships



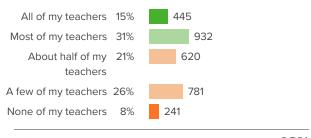
How did people respond?



Q.1: How many of your teachers are respectful

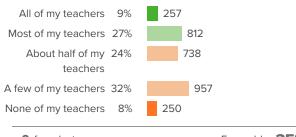
Favorable: 83% ▲ 0 from last survey

Q.2: If you walked into class upset, how many of your teachers would be concerned?



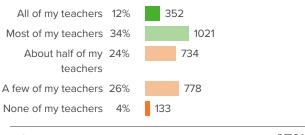
Favorable: 46% ▲ 1 from last survey

Q.3: If you came back to visit class three years from now, how many of your teachers would be excited to see you?



▲ 0 from last survey Favorable: 35%

Q.4: When your teachers ask how you are doing, how many of them are really interested in your answer?

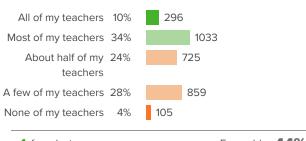


▲ 0 from last survey Favorable: 45%





Q.5: How many of your teachers would you be excited to have again in the future?



▲1 from last survey

Favorable: 44%

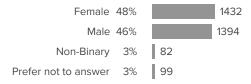




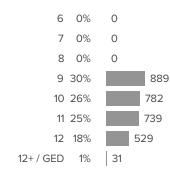
Background Questions

How did people respond?

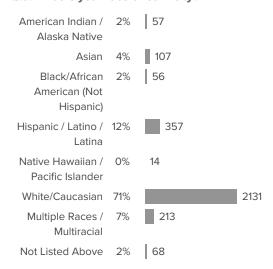
Q.1: What is your gender?



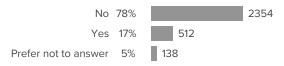
Q.2: What grade are you in?



Q.3: What is your race or ethnicity?



Q.4: Do you identify as Lesbian, Gay, Bisexual, Transgender or Questioning?



Q.5: Is English your first language?



Q.6: Are you involved in any extracurricular activities at you school?







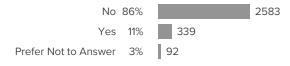
Q.7: Are you involved in any extracurricular activities outside of your school?



Q.8: Do you receive gifted and talented (GT) services and/or have an advanced learning plan (ALP)?



Q.9: Do you receive special education services?



Q.10: Are you currently taking classes at the Epic Campus?

