

Littleton Public Schools

Grades 3-5 Fall 2023







Summary

Topic Description	Results	Benchmark
Drug, Alcohol & Tobacco Use (custom)	92% 1 since last survey	
Health and wellness (custom)	81% • 2 since last survey	
Mental health (custom)	78% • 4 since last survey	
School Climate and Culture	77 %	
School Safety Perceptions of student physical and psychological safety at school.	80% • 12 since last survey	
Sense of Belonging How much students feel that they are valued members of the school community.	88% 1 since last survey	
Supportive Relationships How supported students feel through their relationships with friends, family, and adults at school.	91% 1 since last survey	80th - 99th percentile compared to others nationally

Teacher-Student Relationships

How strong the social connection is between teachers and students within and beyond the classroom.

79%

▲1

since last survey





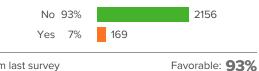
2,336 responses

Drug, Alcohol & Tobacco Use (custom)



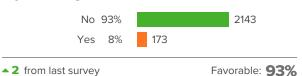
How did people respond?

Q.1: Have you ever tried alcohol, cigarettes, or any other drugs?

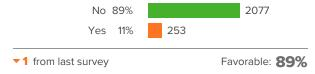


▲ 2 from last survey

Q.2: Have you ever been offered alcohol, cigarettes, or any other drugs?



Q.3: Have you ever seen other kids your age using drugs or alcohol?



Page 3 of 13 | This report was created on Thursday, February 08, 2024



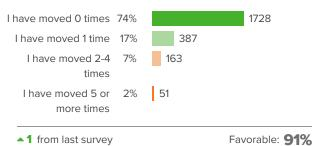


Health and wellness (custom)

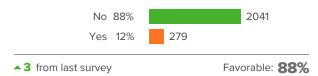


How did people respond?

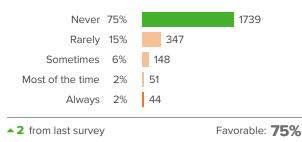
Q.1: During the past 12 months, how many times have you moved?



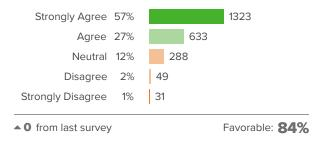
Q.2: During the past 12 months, have you or your family worried about a place to live?



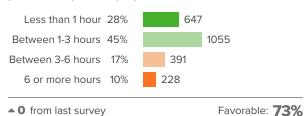
Q.3: During the past 30 days, how often did you go hungry because there was not enough food in your home?



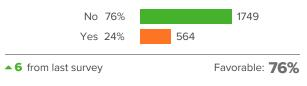
Q.4: My family expects me to attend school every day.



Q.5: During a typical day, how many hours do you spend on a media device for a purpose other than homework - for example, media devices such as a phone, computer, laptop/tablet?



Q.6: I can use my phone, computer or other device without any rules by my parents/guardians.







Mental health (custom)

Your average
Change

78%

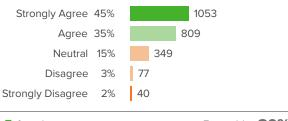
2,336 responses

Change

since last survey

How did people respond?

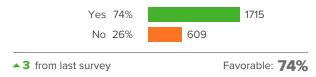
Q.1: I feel safe at my school.



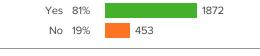
▲ 5 from last survey

Favorable: 80%

Q.2: I would feel comfortable asking an adult for help if I felt worried, sad, or scared.



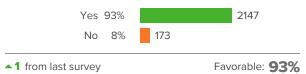
Q.3: I would tell an adult at school if I was worried about my safety.



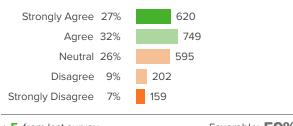
▲ 4 from last survey

Favorable: 81%

Q.4: I would tell an adult at school if I was worried about a friend's safety.



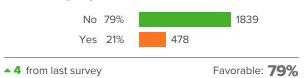
Q.5: I feel safe to express who I am at my school.



▲ 5 from last survey

Favorable: **59%**

Q.6: In the past 2 weeks, I have felt sad or worried almost every day







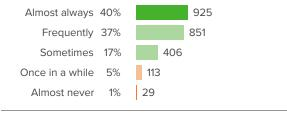
School Climate and Culture

Your average

2,336 responses

How did people respond?

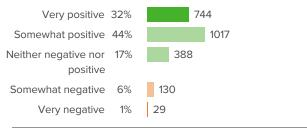
Q.1: How often do your teachers seem excited to be teaching your classes?



▲1 from last survey

Favorable: 94%

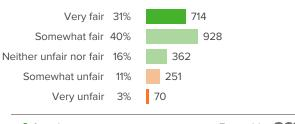
Q.2: How positive or negative is the energy of the school?



▲ 4 from last survey

Favorable: 93%

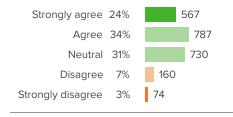
Q.3: How fair or unfair are the rules for the students at this school?



▲ 4 from last survey

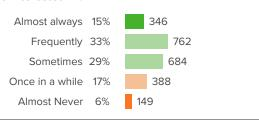
Favorable: 86%

Q.4: I have fun when I am learning at my school.



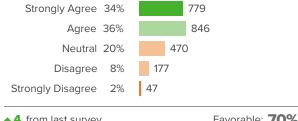
Favorable: 90%

Q.5: How often are you learning about things that you are interested in?



Favorable: 77%

Q.6: Adults in my school treat all students fairly.



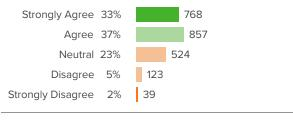
▲ 4 from last survey

Favorable: 70%





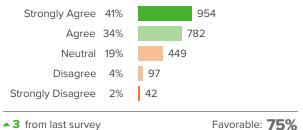
Q.7: Students in my school respect differences in other students (for example, where they come from, what they look like, etc.).



▲1 from last survey

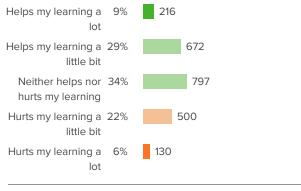
Favorable: 70%

Q.8: My school tries to involve all families in school activities.



▲ 3 from last survey

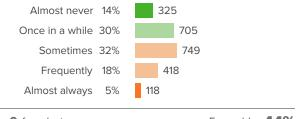
Q.9: At your school, how much does the behavior of other students hurt or help your learning?



▲ 4 from last survey

Favorable: 73%

Q.10: How often are people disrespectful to others at your school?



▲ 0 from last survey Favorable: 44%





School Safety



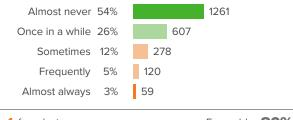
How did people respond?

$\ensuremath{\mathsf{Q}}.1\ensuremath{\mathsf{1}}$ I know what to do in case of an emergency at my school.



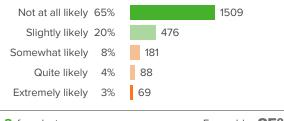
Favorable: 97%

Q.2: How often do students get into physical fights at your school?



▼1 from last survey Favorable: 80%

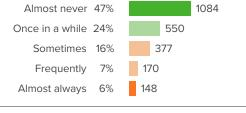
Q.3: How likely is it that someone from your school will bully you online?



2 from last survey

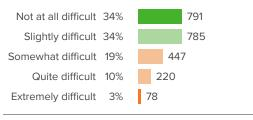
Favorable: **85%**

Q.4: How often do you worry about violence at your school?



▲ 2 from last survey

Q.5: If a student is bullied in school, how difficult is it for them to get help from an adult?



▲3 from last survey

Favorable: 68%

Favorable: 70%





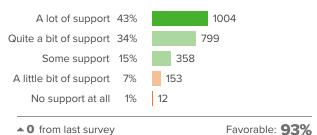
Sense of Belonging



How did people respond?

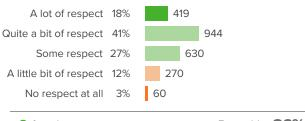
Q.1: How well do people at your school understand you as a person? Completely 20% understand Understand quite a bit 47% 1088 Understand somewhat 19% 451 256 Understand a little Do not understand at





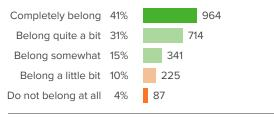
▲ 2 from last survey Favorable: 87%

Q.3: How much respect do students at your school show you?



Favorable: 86% ▲ 2 from last survey

Q.4: Overall, how much do you feel like you belong at your school?



Favorable: 87% ▲ 2 from last survey



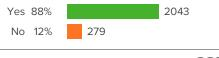


Supportive Relationships



How did people respond?

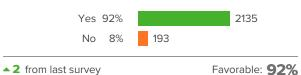
Q.1: Do you have a teacher or other adult from school who you can count on to help you, no matter what?



▲1 from last survey

Favorable: 88%

Q.2: Do you have a friend from school who you can count on to help you, no matter what?



Q.3: Do you have a family member or other adult outside of school who you can count on to help you, no matter what?



▲1 from last survey

Favorable: 94%



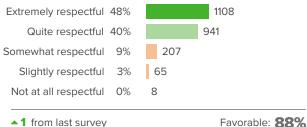


Teacher-Student Relationships



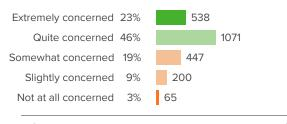
How did people respond?

Q.1: How respectful are your teachers towards you?



▲ 1 from last survey

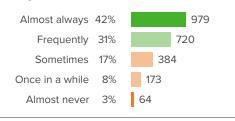
Q.2: If you walked into class upset, how concerned would your teachers be?



▲ 0 from last survey

Favorable: 69%

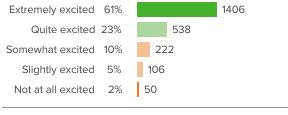
Q.3: When your teacher asks, "how are you?", how often do you feel that your teachers really want to know your answer?



▲ 0 from last survey

Favorable: 73%

Q.4: How excited would you be to have your teachers again?



▲ 3 from last survey Favorable: 84%

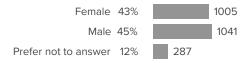




Background Questions

How did people respond?

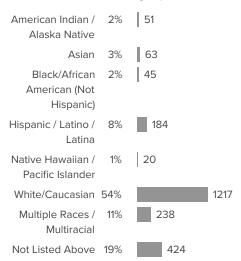
Q.1: What is your gender?



Q.2: What grade are you in?



Q.3: What is your race or ethnicity? (Please fill in the circle that best describes you)



Q.4: Is English your first language?



Q.5: Are you involved in any extracurricular activities at your school?



Q.6: Are you involved in any extracurricular activities outside of your school?



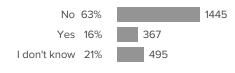




Q.7: Do you receive gifted and talented (GT) services and/or have an advanced learning plan (ALP)?



Q.8: Do you receive special education services?



Q.9: Do you participate in the SACC program before or after school?

No	78%		1824
Yes	22%	504	